

SERIES



ADVANCED BENDING SOLUTION WITH 3D CONTROL






HFE 31 SERIES

ADVANCED BENDING SOLUTION WITH 3D CONTROL

COMPLETE RANGE TO COVER ALL OF YOUR BENDING NEEDS

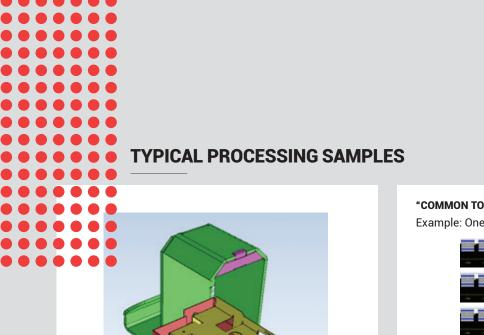


Built on the solid foundation of the HFE series, AMADA's HFE 3i press brake models include additional production-enhancing features and an innovative touch-screen AMNC 3i interface.

An 18.5" multi-touch display offers multiple modes of data entry (angle, depth, 2D and 3D) for ultimate programming flexibility.

A user-friendly graphic interface and tool library assist operators in the quick set-up of complicated parts.

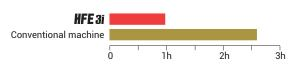




Material: mild steel 0.8 mm, 1.0 mm, 5.0 mm Dimensions: 240 x 142 x 172 mm

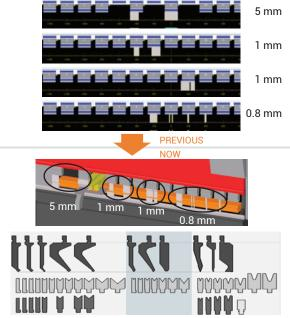
PRODUCTIVITY COMPARISON WITH A CONVENTIONAL MACHINE

62% TIME REDUCTION

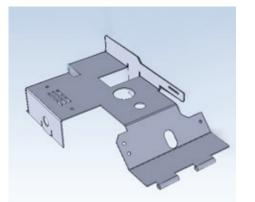


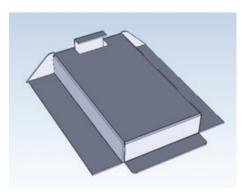
"COMMON TOOL LAYOUT" by automatic software

Example: One layout for 4 workpieces

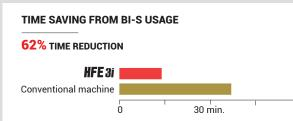


AFH & Staged Bend Tool AMADA Fixed Height and Staged Bending tools are the best solution to minimise set-up operations.





Material: mild steel 1.0 mm Dimensions: 189 x 99 x 50 mm

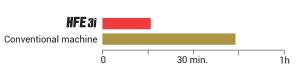


Material: mild steel 0.8 mm Dimensions: 99 x 86 x 22 mm

TIME SAVING FROM COINING MODE USAGE

64% TIME REDUCTION

1'n



HFE 31 SERIES

EASY OPERATION



AMNC 3i

The AMNC 3i control is optimised for ease of use.



- Multi-touch LCD panel with a user-friendly design provides intuitive smartphone like operation.
- -The 18.5 inch vertical display means you can view all the necessary program and bend information on one screen.





Bend sequence





BENDING CAM SOFTWARE

VPSS 3i BEND automatically selects tools, creates tool layouts and bend sequences.



Auto Batch Mode CAM software makes programs without operator intervention.

Common Tool layout CAM software proposes a common tool layout for a maximum of 99 parts.



The AMNC 3i control uses offline programs to reduce set-up time and increase machine efficiency.



VIRTUAL PROTOTYPE SIMULATION SYSTEM

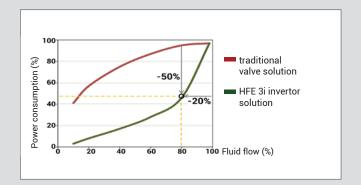
VPSS 3i suite is the Intelligent, Interactive and Integrated software environment that surrounds the new AMADA solutions. This system considers the complete assembly and manufacturing process from the very beginning.



Interactive Integrated

CROWNING SYSTEM AND ECO DRIVE SYSTEMS





CROWNING SYSTEM

The HFE 3i press brakes are equipped with AMADA's patented lower beam as standard, giving "Parallel Deflection" under all bending loads. This concept ensures consistent punch penetration into the V die, over the full bending length under all loads and conditions.

THE ECO DRIVE SYSTEM

The Eco drive system continually monitors and self-adjusts bending requirements – providing benefits such as less energy usage, reduced maintenance, less oil consumption, lower noise levels and increased reliability.

ANGLE CONTROL AND ANGLE MEASURING SYSTEMS



DIGIPRO

The AMADA Digipro is a highly-accurate, electronic angle measuring device that transmits the measured angle wirelessly to the press brake's NC.

The program is then automatically corrected as required, providing a precise bend angle.





Bi-S & Bi-M

Automatic angle adjustment ensures highly accurate bending even when material thickness and properties vary from part to part.

This removes the need for test bending and adjustment of the initial bend angle, eliminating scrap and reducing set-up time.

HFE 31 SERIES

BACK GAUGE AND FINGER





New back gauge system

The 5 axis back gauge has a tool navigation system whereby the finger indicates the precise position to place the tools.

The Delta X finger is a useful feature when bending asymmetrical workpieces.



Finger pin

- Stable gauging by flexible PIN position



U-Shape finger

- Special finger shape for smart gauging of complex part shape
- Finger position is properly calculated by AMNC 3i or VPSS 3i.



Fast Finger

The back gauge with active security allows to increase the productivity and safety with low impact force and maximum speed. (Only available on low tonnage machines)



Sensor fingers

- Eliminates gauging errors : bending process is allowed only when gauging is correctly made.
- Sensor pauses the bend process when the part is separated from the gauge.

TOOL CLAMPING SOLUTION



SGRIP

- Front installation/front removal
- Space between grips can be eliminated
- Manual rear plate (option)



Automatic grip for AMADA tool AGRIP A (hydraulic) / R-GRIP (pneumatic)

- _____
- Front installation/front removal
- Automatic pull up function
- Easy to reposition and remove grips
- Space between grips can be eliminated



Automatic hydraulic grip

- Front installation/front removal
- Easy setting of complicated tool layouts
- No external pipes on rear side

ERGONOMIC AND MATERIAL HANDLING FUNCTIONS



Front support

- Front workpiece support



Sheet follower

- Improves accuracy and safety.
- Assists operator for handling of large and heavy parts.
- Eliminates the need for a second operator.



LED light (rear)

- A LED light is installed to the rear side of the upper beam to increase operator visibility.



Hand wheel

- Adjust all axis
- Easy and flexible manual adjustments



Bar code reader

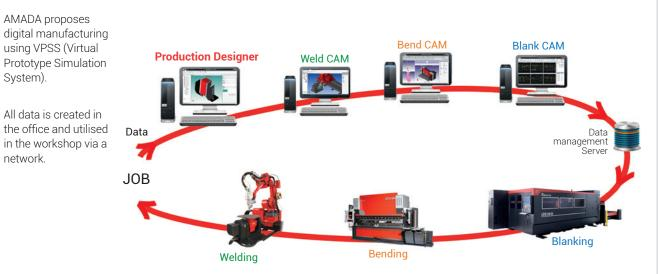
- Built-in bar code reader
- Eliminates program search time and errors.



Safety device

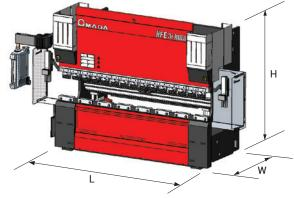
- Laser beam type (AKAS 5)
- Light curtain type (SICK)

THE SHEET METAL DIGITAL FACTORY



DIMENSIONS

Unit : mm



HFE 3i		5012	5020	8025	1003	1303	1703	1704	1745	2203	2204
Total length (L)*	mm	2653	3575	4035	4615	4620	4650	5710	6000	4650	5740
Total width (W)**	mm	2267	2660	2660	2660	2700	2763	2700	2700	2763	2700
Total height (H)	mm	2420	2440	2540	2680	2805	2880	2890	3000	3185	3080
Machine mass	kg	3550	4700	5600	6600	8150	11600	13900	14800	13750	17000

Total length is intended with the arm and the NC maximum extended on the exterior, and all doors closed.

"Total width is intended with the arm and the NC maximum extended in front, and all doors closed.

MACHINE SPECIFICATIONS

HFE 3i		5012	5020	8025	1003	1303	1703	1704	1745	2203	2204	
	LAI											
Capacity	kN	50	00	800	1000	1300 17		00 1700		2200		
Beam length	mm	1270	2090	2570	3110	3140	3170	4230	4520	3220	4280	
Table width	mm		60					180				
Distance between frame	mm	1035	1665	2125	2705	27	2700 3760			2700	3760	
Throat depth	mm	100	420									
Open height	mm	480	470 (620) [.]									
Stroke	mm	150	200 (350)*									
Working height	mm	920**	960									
Oil capacity	liter	85	55	95	110	100	100 160					
Power consumption***	kW	5.5	4	4 7.5				15		18.5		
Approach speed	mm/s	220	200			100						
Maximum bending speed	mm/s	25****	15****			10						
Return speed	mm/s	220		150		100						
*(Long Stroke) **without die holder			***hydraulic pump only			****depending on V-size and applied force						

Note: HFE 3i-5012 has different functions/options compare to other models. For further details please contact your sales subsidiary. For high tonnage HFE 3i models, please contact your AMADA representative or refer to specific documentation.

Specifications, appearance and equipment are subject to change without notice by reason of improvement.



For Your Safe Use

Be sure to read the operator's manual carefully before use. When using this product, appropriate personal protection equipment must be used.

The official model name of machine described in this catalogue is HFE3i. Use the registered model name when you contact the authorities for applying for installation, exporting, or financing.

Hazard prevention measures are removed in the photos used in this catalogue.

AMADA UK LTD. Spennells Valley Road, Kidderminster, Worcestershire DY10 1XS

Tel: +44 (0)1562 749500

Fax: +44 (0)1562 749510

United Kingdom

www.amada.co.uk

AMADA SA Paris Nord II 96, avenue de la Pyramide 42781 Haan 93290 Tremblay en France Germany France Tél : +33 (0)1 49 90 30 00 www.amada.fr

AMADA Allee 1

Tel: +49 (0)2104 2126-0 Fax: +33 (0)1 49 90 31 99 Fax: +49 (0)2104 2126-999 www.amada.de

AMADA GmbH

AMADA ITALIA S.r.I. Via AMADA I., 1/3

29010 Pontenure (Piacenza) Italia Tel: +39 (0)523 872111 Fax: +39 (0)523 872101 www.amada.it



E053-EU06en- October 2018 - © AMADA EUROPE. All rights reserved.