

LASER CUTTING



FO MI HT SERIES



FLYING OPTIC LASER CUTTING MACHINE













FLYING OPTIC LASER CUTTING MACHINE


WIDER PROCESSING RANGE AND SHORTER DELIVERY TIME

FO-MII NT is a global standard laser cutting machine equipped with the latest technologies to expand your processing range. More than 2200 units of the FO-NT series have been installed around the world, which is proof of the reliability and trust that customers have placed in this market leading machine. This latest version, the FO-MII, builds on the success of the FO-NT machines with enhanced operation and features.



TYPICAL PROCESSING SAMPLES

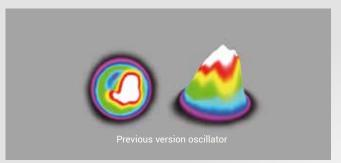






HIGH QUALITY, HIGH SPEED PROCESSING

EQUIPPED WITH THE LATEST OSCILLATOR AND A HIGH SPEED Z-AXIS TRACKING SENSOR





The high performance oscillator provides a more uniform, consistent laser beam to improve cutting quality.





The HS capacitance sensor is constructed to reduce the effect of plasma and adopts a high frequency (MHz) band that is less susceptible to effect of noise, which maintains the gap between the material and laser head during high speed processing for stable cutting.

SETUP TIME REDUCTION AND CONTINUOUS PROCESSING

AUTOMATIC NOZZLE CHANGER (Option on FO-MII 3015 NT / FO-MII 4222 NT. Standard on FO-MII RI 3015).



The optional nozzle changer can automatically change to the required nozzle for specific cutting operations. Eight different nozzle stations allow continuous processing of thin to thick sheets without interruption.

CONTINUOUS STABLE PROCESSING OF THICKER MATERIALS

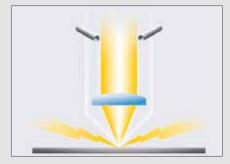
OIL SHOT, WACS AND PROCESS MONITORING SYSTEMS



Before piercing a thicker sheet, oil is sprayed on the material to prevent spatter buildup, improve pierce quality, and achieve stable processing.



AMADA's original Water-Assisted Cutting System (WACS) uses a fine spray mist when cutting thick material to suppress material overheating, thereby reducing cutting defects and enabling thinner web widths during part nesting. The ultimate benefit is improved material utilisation and stable processing.



The cutting process is constantly monitored for factors that cause processing defects, such as piercing or plasma, in order to support continued reliable processing.

CUTTING OF FLAT SHEET AS WELL AS TUBE, ANGLE AND SECTION


ROTARY INDEX UNIT (optional on 3015 version)





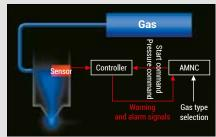
The optional Rotary Index unit can handle rounds, squares, rectangles, channels and angles. The Rotary Index unit substantially reduces the time to switch between flat sheet cutting and tube, angle or section cutting. The Rotary Index unit enables the setup of tubes, angles and sections outside the machine, freeing up the 2 standard cutting pallets for sheet material cutting. The setup time is sharply reduced as a result.

FUNCTIONS AND OPTIONAL EQUIPMENT



Motorised Auto Focus Control System

The optimum focal point is automatically set from the cutting database to suit each material. A constant focus is maintained, ensuring optimum laser beam quality and reduced assist gas costs.



High Pressure NC Gas Control System

The assist gas pressure is automatically controlled for the entire range of materials and thicknesses being processed.



'One Touch' Lens and Nozzle Exchange

To allow faster machine setup, the cutting head on the FO-MII NT is equipped with simple, quick change lens and nozzle cartridges.



Cast Iron Frame

The cast iron frame absorbs the vibration generated during high speed cutting, thus ensuring high accuracy, even at the fastest axis speeds.



Cutting Lenses

The FO-MII NT is supplied with 2 cutting lenses as standard. The 5 inch lens is used for thin sheet cutting, while the 7.5 inch lens is used for thicker materials. The 7.5 inch lens can be used to cut the entire material range if required.



OVS IV

The OVS IV system measures the pitch of two reference holes and automatically compensates for any origin deviation when transferring a sheet of parts from the punch machine. The pitch and circularity of the cut holes are also measured. When the measured values fall outside the specified limits, an alarm is activated.

AUTOMATION OPTIONS

The machine is supplied with a 2 pallet shuttle table for flat sheet processing. Some restrictions apply to tube cutting when automation is added to the Rotary Index machine.



Single Pallet Load\Unload System

A simple, fully automated system incorporating a single material pack and front unload table to allow continuous scheduled processing. Material is automatically loaded into the cutting beds and finished parts unloaded with a fork style manipulator.



A fully automated tower system incorporating multiple raw material and finished parts pallets to allow continuous scheduled processing. Parts and material can be loaded\unloaded without interrupting the laser cutting cycle.



Dr. ABE Tube

This fully automatic CAM creates pipe cutting data and is capable of automatic pipe nesting.



The FO-MII NT is equipped with the AMNC 3i NC and a new touch screen interface providing comfortable operation and impressive ergonomics. It enables simple, intuitive ease of use and fits perfectly into the VPSS 3i digital suite concept.



Dust Collector

Efficiently collects any dust and particles generated during the cutting process to ensure a clean working environment.



ECO Cut

Utilising smaller nozzle sizes and reduced assist gas consumption, ECO Cut achieves higher speed processing of mild steel up to 12 mm thick (with 4 kW power) compared to traditional oxygen cutting.



Bar Code Reader

The FO-MII NT is equipped with a bar code reader to allow reliable recall of programming data on the shop floor. By scanning the setup sheet from the CAM system, the operator ensures the correct, latest version of the program is loaded into the machine control.



Side access

The sliding side access doors of the FO-MII NT offers a high degree of access to the cutting area, allowing optimum productivity and adaptablilty.



FO-MII 3015 NT + shuttle table

2 kW

(L) 9903 x (W) 2778 x (H) 2116

4 kW

(L) 9903 x (W) 2778 x (H) 2216

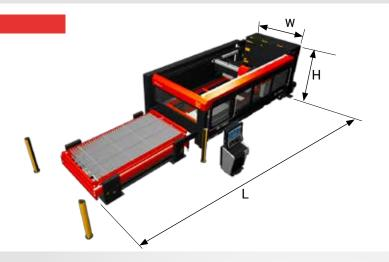
FO-MII 4222 NT + shuttle table

4 kW

(L) 12331 x (W) 3736 x (H) 2436

6 kW

(L) 12331 x (W) 3736 x (H) 2579



MACHINE SPECIFICATIONS

| | | | FO-MII 3015 NT | FO-MII 4222 NT | |
|---------------------------------|-------|-------|---|-------------------------|--|
| Numerical Control | | | AMNC 3i | | |
| Controlled axis | | | X, Y and Z (controlled simultaneously) + B axis | | |
| Axis travel distance | XxYxZ | mm | 3420 x 1550 x 200 | 4200 x 2200 x 200 | |
| Maximum processing dimensions | XxYxZ | mm | 3070 x 1550 x 200 | 4200 x 2200 x 200 | |
| Maximum simultaneous feed rate | X/Y | m/min | 114 | | |
| Repeatable positioning accuracy | | mm | ±0.01 | | |
| Maximum material mass | | kg | 920 | 2030 | |
| Processing surface height | | mm | 840 | 940 | |
| Machine mass (machine only) | | kg | 10500 | 14400 | |
| Oscillator | | | AF 2000i-C (LU2.5) / AF 4000i-C | AF 4000i-C / AF 6000i-C | |

OSCILLATOR SPECIFICATIONS

| | | | AF 2000i-C (LU2.5) | AF 4000i-C | AF 6000i-C |
|-------------------------------|--|----|--|----------------|----------------|
| Beam genera | ation | | High-frequency discharge excited, high speed axial-flow type | | |
| Maximum power | | W | 2500 | 4000 | 6000 |
| Wavelength | | μm | 10.6 | | |
| Maximum processing thickness* | Mild steel Stainless steel Aluminium | mm | 15 8 6 | 22 12 10 | 28 22 16 |

^{*} Maximum value depends on material quality and environmental conditions

SHUTTLE TABLE SPECIFICATIONS

| LST | | FO-MII 3015 NT | FO-MII 4222 NT | |
|--------------------------------------|----|----------------|----------------|--|
| Max. material dimensions X x Y | mm | 3070 X 1550 | 4200 x 2200 | |
| Number of pallets | | 2 | | |

Specifications, appearance, and equipment are subject to change without notice by reason of improvement.



For your safe use

Be sure to read the user manual carefully before use.

When using this product, appropriate personal protection equipment must be used.



Laser class 1 when operated in accordance with CE Regulations

The official model name of the machines and units described in this catalogue are non-hyphenated like FOMII. Use this registered model names when you contact the authorities for applying for installation, exporting, or financing.

Hazard prevention measures are removed in the photos used in this catalogue.

AMADA UK LTD.

Spennells Valley Road, Kidderminster, Worcestershire DY10 1XS United Kingdom Tel: +44 (0)1562 749500 Fax: +44 (0)1562 749510 www.amada.co.uk

AMADA SA

Paris Nord II 96, avenue de la Pyramide 93290 Tremblay en france France

Tél: +33 (0)149903000 Fax: +33 (0)149903199 www.amada.fr

AMADA GmbH

Amada Allee 1 42781 Haan Germany

Tel: +49 (0)2104 2126-0 Fax: +49 (0)2104 2126-999 www.amada.de

AMADA ITALIA S.r.I.

Via Amada I., 1/3 29010 Pontenure (PC) Italia

Tel: +39 (0)523-872111 Fax: +39 (0)523-872101 www.amada.it

